

Wheelchair Accessible Routes – library@harbourfront (Train)

Updated 25/01/2024

Route 1: From HarbourFront MRT Station (NE1/ CC29) To library@harbourfront Accessible via Lobby L




1. After exiting the MRT gantry, the entrance to VivoCity is ahead. Take the ramp on the left.



3. Pass by Mr. Coconut towards Lobby L.



2. From here, head towards to Mr. Coconut.



4. Take the lift from Lobby L to Level 3.





5. Once you reach Level 3, turn left for the exit.



7. Past the glass doors, turn left. You will see a sheltered walkway.




6. Head towards the exit.




8. Take the sheltered walkway. You will pass by Food Republic.





9. Continue along this path. You will pass by Golden Village and Pet Safari.



11. Head straight past the Children's Zone entrance.



10. You will see the entrance to the mall ahead. Enter the mall and turn right.



12. You have reached the main entrance of library@harbourfront.



Route 2: From HarbourFront MRT Station (NE1/ CC29) To library@harbourfront Accessible via Lobby G




1. After exiting the MRT gantry, the entrance to VivoCity is ahead. Take the ramp on the left.



3. Pass by Mr. Coconut towards Lobby L.



2. From here, head towards to Mr. Coconut.



4. Take the lift from Lobby L to Level 3.





5. Turn left towards the Atrium at Level 1.




6. From the Atrium, go straight, past the escalators.








7. Continue in the same direction, towards NTUC Fairprice and Marks & Spencer.




8. Go towards Owndays. Turn left for Lobby G.



10. Take the lift to Level 3.




9. At the end, turn right for the lift.



11. From Lobby G, turn right towards the corridor. The library is straight ahead.

library@harbourfront



12. You have reached the main entrance of library@harbourfront.



13. Welcome to library@harbourfront.