Serangoon Public Library Social Story

- Library Etiquette & Safety Precautions
- Library Staff
- Library Space
- Services


(Catalogue, Multimedia Stations, Printing Station,

Book Borrowing Stations, Reservation Locker, Bookdrop)



I am at Serangoon Public Library.

Library Etiquette & Safety Precautions





Inside the library, I will whisper and keep my voice down.

I do not want to disturb other people.

I will walk in the library.
I do not want to trip
and fall or knock into
anyone if I run.






There is a slope and a ramp in the library.

I will walk carefully. I do not want to trip over and hurt myself.










I must be careful when I am using library books or other library items.

I cannot stain, tear or scribble on books because they will be damaged.

Everyone can enjoy the books only if they are <u>not</u> damaged!



I must not climb on the bookshelves.

If I climb on the shelves, they may tip over and books may fall off the shelves.

I do not want to hurt myself if I fall or if the books hit me.





There are potted plants in the library.

I shall not play near them or push them over.

If I push the plants, they may topple over and I may break the pots. I do not want to fall and cut myself on the broken pot pieces.



If I browse magazines, I must pull out the drawer slowly and carefully.

I do not want my finger to get caught between the drawers because it will be very painful.



I must close the drawers fully.

I will not leave any drawers open in case someone walks into or trips over them.

Library Staff

I can get help from library staff who wear these uniforms.









I can get help from library staff who wear these uniforms.







I can get help from library staff who wear these uniforms.



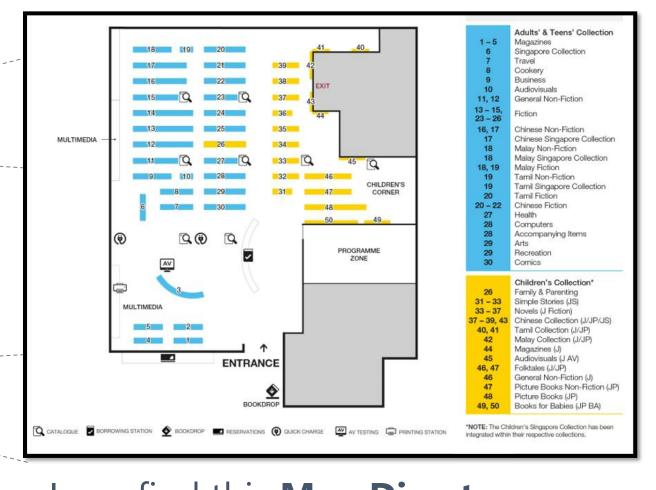
Library Staff

Library Space



I will enter the library through the gates.





I can find this **Map Directory.**It shows me the layout of the library and where

It shows me the layout of the library and whe





Near the entrance, I can get access to the magazine area for adults and the **Multimedia Stations**.





I can charge my mobile phone or tablet at the Quick Charge Stations.



This is the **Children's Section**.

I can find various books, magazines and audiovisual materials here.






This is where I can sit to read the books at the **Children's Section**. I will see many other children with their families here too.



This is the **Adults' and Young People's Section**.

I can find books, audiovisual materials and computer attachments here.





These are **Study Area**.

I can study, do my work or use my laptop here quietly. I do not want to disturb others who are also studying or working.

Services





These computers are called **Catalogue**.

I will find them all over the library.

I can use them to search for information about the books I want to read.



At the front of the library

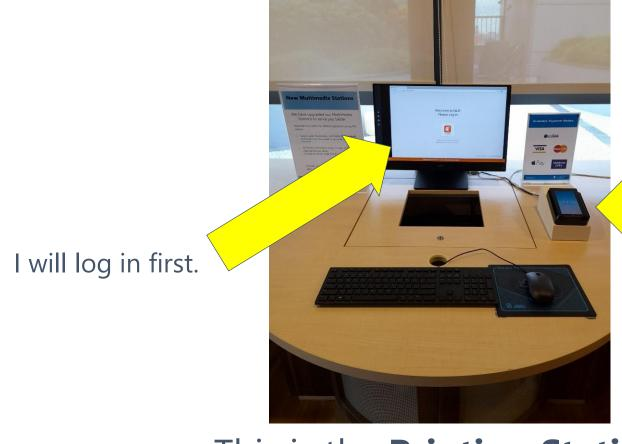


At the back of the library

These computers are the **Multimedia Stations**.

I can use the computers to do many things!

For example, I can read eNewspapers, eMagazines, print documents or browse the Internet.




I can pay for printing by using a EZ-link card or through PayWave.

This is the **Printing Station**.

I can find this near the Adult Magazine area.

I can come here to print documents and pay for printing.

Before printing, I will use the Multimedia Station to submit the document to print.





I found some interesting books I want to borrow.

Before leaving, I can borrow them at these **Book Borrowing Stations**.



I can also borrow or reserve books using the **NLB Mobile app**!



I can scan this QR code to download the app using Google Play or Apple App Store.

LOAN RECEIPT NATIONAL LIBRARY BOARD Serangoon Public Library

Station : SRGRF2BBS05 Date : 02/08/2021 Time : 11:17:27

Name : XXXX XXX XXXX

Please go to http://www.nlb.gov.sg to check your loan status or renew your library items.

Items Borrowed

Due Date

1.Cilik cerdik - MAR 2020 Pasue 03 534471003K 23 Aug 2021

For enquiries, please email us at enquiry@nlb.gov.sg

After I borrow a book, I can choose to print the receipt.

The receipt will look like this.

The **due date** for me to return the book I borrowed will be printed here.

I can check the due date using the NLB Mobile app too.




I will exit the library through the gates.



If a book is unavailable, I can reserve it.

I will come here on another day to collect my reserved book from the **Reservation Locker**.



This is the **Bookdrop**.

I have to return my borrowed books here by the due date.



Now I know where to go in the library.

I also know what I can find and do at each section.

If I want to read and listen to stories, I can always come back to visit the library!

If I need more help, I can send an email to enquiry@nlb.gov.sg.