Cheng San Public Library Social Story

Contents

- Library Etiquette & Safety Precautions
- Library Staff
- Library Space
- Services (Catalogue, Printing Stations, MMS, Reservation Lockers)




I am at Cheng San Public Library.

Library Etiquette & Safety Precautions



I will be socially responsible when I am not feeling well.

This is to protect others from viruses.



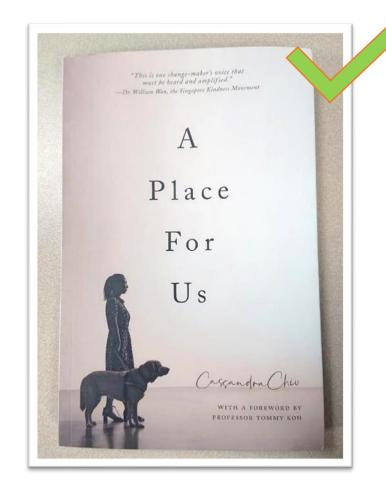


Inside the library, I will whisper and keep my voice down.

I do not want to disturb other people.

I will walk in the library. I do not want to trip or hurt anyone if I run.

Library Etiquette & Safety Precautions









I must be careful when I'm using library books or other library items.

I cannot tear, fold or step on books because they will be damaged.

Everyone can enjoy the books only if they are <u>not</u> damaged!

I must not climb on the bookshelves.

If I climb on the shelves, they may dislodge and books will fall off the shelves.

I do not want to hurt myself if I fall or when the books hit me.





There will be potted plants like these all over the library.
I shall not play with them or push them over.

If I push the plants, they may topple over and I may break the plant.
I do not want to fall and cut myself on the broken pot pieces.



I will not touch the Q-poles.
I will follow the instructions if there are any.

This way, people will not trip on them or become confused about where to go.



If I browse magazines, I must pull out the drawer slowly and carefully.

I do not want my finger to get caught between the drawers because it will be very painful.



I must close the drawers fully.

I will not leave any drawers open in case other people walk into or trip over them.

Library Staff

I can get help from library staff who wear these uniforms





I can get help from library staff who wear these uniforms



Library Staff

Library Space

I will queue up to go into the library at level 3.



I will enter through the gates.



Audiovisual materials




Computers to read eNewspapers



Magazines



I can explore audiovisual materials, eNewspapers and magazines for adults at the Adult section.



At the adult's section, I can find and read books written in Mother Tongue languages, like Chinese, Malay and Tamil.





At the adult's section, I can find and read English comics for adults.



I can find and read English books for teenagers and young adults at the adult's section.



I can also find books about Singapore in English, Malay, Chinese and Tamil at the adult's section.


24







At the children's section, I can find and read magazines and books for children in English, Malay, Chinese and Tamil.



At the children's section, I can borrow audiovisual materials for children to listen or watch at home.



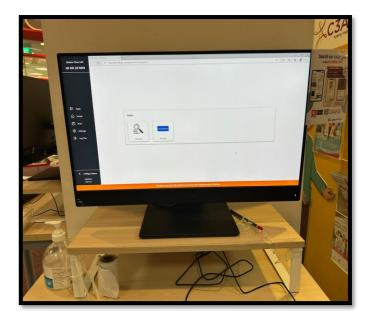


I will see many other children with their families here at the children's section.

I can sit and read at the mushroom area and baby corner.

Services








These machines are called **catalogue stations**.

I will find them all over the library.

I can use the them to search for books I want to read.







These computers are called **multimedia stations**.

I can find them at the foyer.

I can use the computers to do many things!

For example, I can read eNewspapers, eMagazines, print documents or browse the internet.



I can pay for printing by EZ-Link, Contactless Credit Card, Apple Pay, Samsung pay

This is a **printing station**.

I can find this near the multimedia stations.

I can come here to print documents and pay for printing.

Before printing, I will use the multimedia station to submit the document to print.





I found some interesting books I want to borrow.

Before leaving, I can borrow them at these **borrowing stations**!



I can also borrow or reserve books using the **NLB Mobile app**!



I can scan this QR code to download the app using Google Play or Apple App Store.

LOAN RECEIPT NATIONAL LIBRARY BOARD Cheng San Public Library

Station : CSNRF2BBS03
Date : 05/08/2021
Time : 10:17:02

Name

Please go to http://www.nlb.gov.sg to check your loan status or renew your library items.

Items Borrowed

Due Date

1. The infographic guide to grammar : a visual reference for everything you n eed to know

B36596291H

16 Sep 2021

For enquiries, please email us at enquiry@nlb.gov.sg

After I borrow a book, I can choose to print a receipt.

The receipt will look like this.

The **due date** for me to return the book I borrowed will be written here.

I can check the due date on my NLB Mobile app too.



If a book is unavailable, I can reserve it.

I will come here another day to collect my reserved books from the **Reservation Lockers**.



This is the **Bookdrop**.

I have to return my borrowed books here by the due date.



Now I know where to go in the library.

I also know what I can find and do at each section.

If I want to read and listen to stories, I can always come back to visit the library!

If I need more help, I can send an email to enquiry@nlb.gov.sq.