Library@Chinatown Social Story

Contents

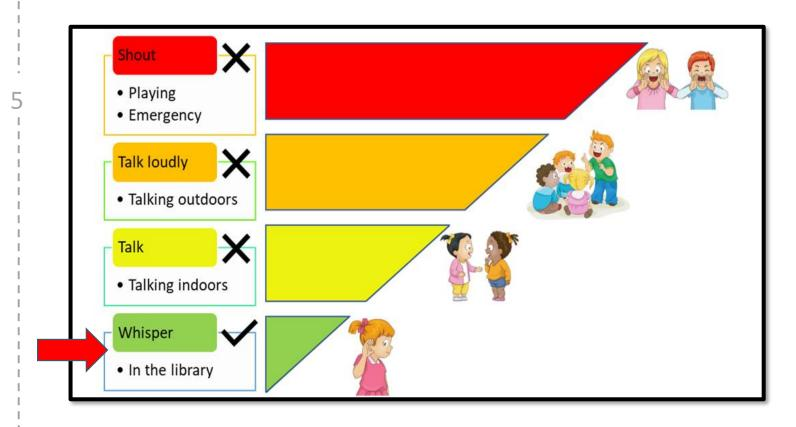
- Library Etiquette & Safety Precautions
- Library Staff
- Library Space
- •Services (Catalogues, eNewspaper Terminals, Book Borrowing

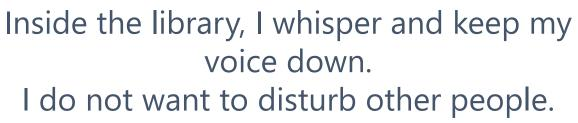
Stations)



I am at library@Chinatown.

Library Etiquette & Safety Precautions









I walk in the library.

I do not want to trip or hurt anyone if I run.










I must be careful when I'm using library books or other library items.

I do not tear, fold or step on books because they will be damaged.

Everyone can enjoy the books!



I must not climb on the bookshelves.

If I climb, the shelves may give way and books will fall off the shelves.

I do not want to hurt myself if I fall or when the books hit me.



There will be potted plants like these around the library.

I shall not play with or push them over.

If I push the plants, it may topple over and break. I do not want to fall and cut myself on the broken pieces.

Library Staff

I can get help from library staff who wear this uniform:



10

Library Space





In this section, I can find the Adults' collection.



I can explore film-related books and audio-visual materials like DVDs in the AV section .



This is the studying area where I can do my work quietly.



This is the reading area where I can sit and read quietly.



This is the children's section.

Services



These machines are called **catalogue stations**.

I will find them all over the library.


I can use the them to search for books I want to read.



These computers are called **E-newspaper stations**

I can use the computers to do many things!

For example, I can read eNewspapers, eMagazines



I found some interesting books I want to borrow. I can borrow them at these borrowing stations.













I have overdue fines to pay.

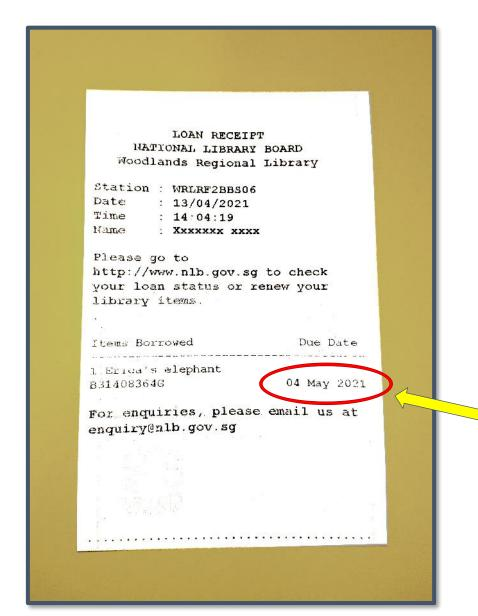
I can pay using this payment at the borrowing stations.



I can borrow or reserve books (& E-Books) using the **NLB Mobile app**!



I can scan this QR code to download the app using Google Play or Apple App Store.



After I borrow a book, I can choose to print a receipt.

The receipt will look like this.

The **due date** for me to return the book I borrowed will be written here.

I can check the due date on my NLB Mobile app too.



This is the **Bookdrop**.

I have to return my borrowed books here by the due date.



Now I know where to go in the library.

I also know what I can find and do at each village.

If I want to read and listen to stories, I can always come back to visit the library!

If I need more help, I can send an email to enquiry@nlb.gov.sg.